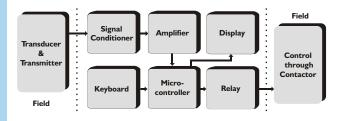


DUAL CHANNEL TEMPERATURE CONTROLLER SLEEK 9213 D

INTRODUCTION

Temperature indicators / controllers play an important part in any process industry. Quick and accurate measurement / control of a process temperature will improve the final product quality, reliability and reduce rejection. Temperature indication and control is therefore one of the prime considerations in any process industry. The Sleek 92 series is microcontroller based programmable temperature indicator/controller designed for fast and accurate measurement / control. The instrument is designed using highly reliable electronic components. The process temperature is displayed in digits, which gives better resolution compared to analog indicator. The Sleek 92 setpoint series accepts all types of Pt - 100, Thermocouples, 0 - 20 mA as well as 4 - 20 mA as input. The instrument is immune to mechanical

PRINCIPLE OF OPERATION



The Sleek 92 series is based on the principle of a high input impedance amplifier feeding a microcontroller followed by a relay and an inbuilt ADC. The signal from the transducer is fed to a sensor compensation circuit, where automatic ambient compensation in case of thermocouple & lead resistance compensation in case of Pt-100 is achieved. Duly compensated signal is fed to a signal conditioning amplifier, output of which is given to the 12 bit analog to digital convertor which is inbuilt the microcontroller. This microcontroller then switches the relay ON or OFF depending upon the process value with respect to the setpoint. Linearisation of the transducer signal is done by software. The microcontroller also drives the LED display, indicating the temperature.



vibrations. Even the mounting position will not affect the measurement accuracy. The large bright RED LED seven segment display allows long distance readability. Use of highly reliable electronic components with lowest temperature coefficient ensure long and trouble free service. The instrument is tested for its performance under various climatic conditions. Wide ranges of measurements are available depending on the sensor used.

APPLICATION

The Sleek 92 series temperature controllers can be used in almost any industry, laboratory etc. where accurate temperature control is needed to be carried out.

FEATURES

- ✓ Proven trouble free field performance
- ✓ Highly compact
- ✓ Dust and vermin proof enclosure with epoxy powder coating
- ✓ LED display gives better readability at long range.
- √ Fast response time
- √ Highly accurate
- ✓ Available in different DIN std. cutouts
- ✓ Designed for Pt-100, Thermocouples and
 - 4 20 mA input
- √ Fail safe relay logic
- ✓ Maximum MTBF and minimum MTTR
- ✓ Feather touch push button
- ✓ Wide supply variation and environmental band
- ✓ Minimum overshoot undershoot
- ✓ User friendly programming

SPECIFICATIONS

: Sleek 9213 D Model

Ranges : Refer chart below (other on demand)

: Pt - I00 / Thermocouple / 4-20 mA Input

No. of inputs

Indication : 999.9 12.5 mm RED LED display : +/- 0.25 % of full scale +/- I digit Indication accuracy Least count : Refer chart below (other on demand)

No of displays : 2 (one for each input)

Power supply : 230 V AC, +/- 10 %, 50 Hz with earth

Relative humidity : Less than 90 % non condensing

: 0 to 55°C Ambient temperature

Amb temp compensation: Built in up to 55°C

Accuracy deviation due to

: +/- 0.002 % /°C, ref at 25°C a) Temperature change

: +/- 0.001 % / V b) Supply variation

Sensor break indication : OPEN

Input impedance : < 10 Mohms, (only for T/C input)

Recalibration (if regd) : By software using keypad

Programming : Using 4 keys membrane keypad.

Default password is 134

: 4 VA Power consumption

Transmitter supply : 24 V DC @60mA (only for 4-20mA)

Setpoints : I nos. for per input

Control action : ON / OFF

Set point adjust : Using 4 keys membrane keypad ON / OFF differential : From I to 99°C (for LC = I°C)

From 0.1 to 9.9°C (for LC = 0.1°C)

ON / OFF delay Time : From 0 to 240 seconds

Relay output : One set of potential free relay changeover

contact rated 5 amp resistive at 230 V AC

per setpoint

Relay logic : User selectable high or low

: 3mm RED LED Relay ON indication

Sensor break protection: Relay 'Off' (relay 'On' on demand) Front facia : ABS plastic suitable for IP 55 having size

96 x 96 mm

Mounting : Flush panel

Enclosure : Mild steel CRCA sheet with powder

coating

Termination : Screwed type suitable for 2.5mm² wire

Panel cutout : 92 x 92 mm

Weight : 800 grams approximately

Optional


Serial interface : Isolated RS 485 (2 wire) / RS 232

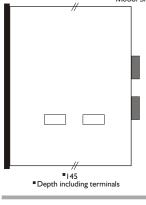
Protocol : Modbus RTU

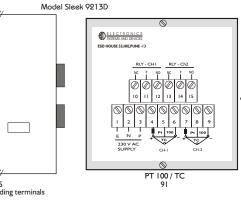
Chart

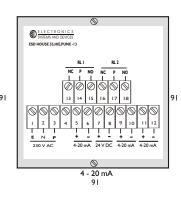
:	Input	Std. Ranges in °C	Least count
	Pt-100	-100 to 200 0 to 400	0.1°C
	J	0 to 600	
	K	0 to I 200	I°C
	R, S	0 to 1600	
	mA / mV	Programmable from -999 to 9999	Settable

INSTALLATION

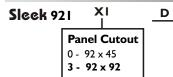








ORDERING INFORMATION





I - Pt - 100 J type T/C

- K type T/C
- 4 R type T/C 5 - 4 to 20 mA
- Other

Range

X3

- 0 -100 to 200°C I - 0 to 400°C
- 2 0 to 600°C
- 3 0 to 1200°C 4 - 0 to 1600°C

5 - Other

3 - 2 C/O 5 Amp 4 - Other

Relay Output

I- I C/O 5 Amp

X4

Power Supply I - 230 V AC

X5

- 2 110 V AC
- 2 I C/O 10 Amp 3 - 24 V AC 4 - 24 V DC
 - Other

Ordering eg. Sleek 9213D - 1011 Digital Temp. Controller Sleek 92 One Setpoint

92 x 92 mm Panel cutout (3) - Pt - 100 Input -100 to 200°C (0) Range I C/O 5 Amp Relay output -(1)Power Supply - 230 V AC (1)

ALSO SELECT

BACK END

- √ Pt 100
- √ Thermocouples
- ✓ Thermowells
- ✓ Compensating Cables

- SAME RANGE
- ON/OFF Controllers
- Supersize Controllers PI Controllers
- ✓ Field Mounting Controllers
- **Profile Controllers**
- FRONT END ✓ Alarm Annunciators
- ✓ Automation Panels



ELECTRONICS SYSTEMS AND DEVICES

ESD HOUSE,

55, Hadapsar Indl. Estate, Pune - 411013 (INDIA).

Phone: (020) 26819611 to 15 E-mail: sales@esd-india.com Web: www.esd-india.com





ESD/PTC/4516