

TWO SETPOINT TEMPERATURE CONTROLLER ESD 9223

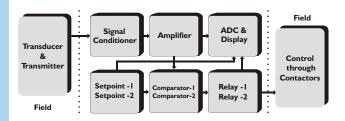
INTRODUCTION

Temperature indicators/ controllers play an important part in any process industry. Quick and accurate measurement / control of a process temperature will improve the final product quality, reliability and reduce rejection. Temperature indication and control is therefore one of the prime considerations in any process industry. The ESD 922 two setpoint series is a On / Off type digital temperature indicator/controller designed for fast and accurate measurement / control. The instrument is designed using highly reliable electronic components. The process temperature is displayed in digits, which gives better resolution compared to analog indicator. The ESD 922 two setpoint series accepts all types of Pt-100, Thermocouples, 0 - 20 mA as well as 4 - 20 mA as input. The instrument is immune to mechanical



vibrations. Even the mounting position will not affect the measurement accuracy. The large bright RED LED seven segment display allows long distance readability. Use of highly reliable electronic components with lowest temperature coefficient ensure long and trouble free service. The instrument is tested for its performance under various climatic conditions. Wide ranges of measurements are available depending on the sensor used.

PRINCIPLE OF OPERATION



The ESD 922 two setpoint series is based on the principle high input impedance amplifier feeding a comparator followed by a relay and an ADC. The signal from the transducer is fed to a sensor compensation circuit, where automatic ambient compensation in case of thermocouple & lead resistance compensation in case of Pt-100 is achieved. Duly compensated signal is fed to a signal conditioning amplifier, output of which is given to digital display as well as to a comparator. The comparator compares the process value with the desired set value. Output of the comparator is given to the relay which switches ON or OFF depending upon the process value w.r.t. the setpoint. Linearisation of the transducer signal is done by hardware in the input circuit. This gives a standardized signal to the ADC which drives the LED display, indicating the temperature.

APPLICATION

The ESD 922 two setpoint series temperature controllers can be used in almost any industry, laboratory etc. where accurate temperature control is needed to be carried out.

FEATURES

- ✓ Proven trouble free field performance
- √ Highly compact
- ✓ Dust and vermin proof enclosure with epoxy powder coating
- ✓ LED display gives better readability at long range
- √ Fast response time
- ✓ Available in different DIN std. cutouts
- ✓ Designed for Pt-100, Thermocouples and
 - 4 20 mA input
- √ Fail safe relay logic
- ✓ Maximum MTBF and minimum MTTR
- √ Feather touch push button
- ✓ Wide supply variation and environmental band

Least count

: ESD 9223 Model Setpoint read : By pressing self release switch Ranges : Std. as per chart below Setpoint setting : By pressing self release switch and

> (other on demand) turning set potentiometer

> > Relay logic

Input : Pt - 100 / Thermocouple / 4 - 20 mA Relay output : One set of potential free relay changeover Indication : 199.9 12.5 mm RED LED display contact rated 5 Amp resistive at 230V

: +/- 0.5 % of full scale +/- I digit Indication accuracy per setpoint : 0.1°C up to 200°C, 1°C above 200°C

: 230 V AC, \pm /- 10 % , 50 Hz with earth Power supply for heating application (factory set) Relative humidity : Less than 90 % non condensing

2. Actual temp. > setpoint - Relay ON : 0 to 55°C Ambient temperature for cooling application (on demand)

Amb. temp. compensation: Built in up to 55°C Relay ON indication : 3mm RED LED

Accuracy deviation due to Control sensitivity : 0.25% of full scale (adjustable inside) a) Temperature change : +/- 0.002 % /°C , ref at 25°C Sensor break protection: Relay 'Off' (relay 'On' on demand)

: +/- 0.001 % / V b) Supply variation Front facia : ABS plastic suitable for IP 55 having size

Sensor break indication : Up scale [! _ _ _] (down on demand) 96 x 96 mm : < 10 Mohms, (only for T/C input) Input impedance Mounting : Flush panel

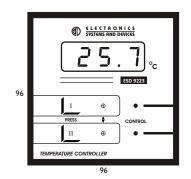
Recalibration (if reqd) : By zero and span potentiometers inside **Enclosure** : Mild steel CRCA sheet with powder coating

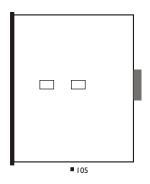
Power consumption Panel cutout : 92 x 92 mm

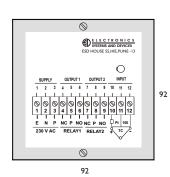
: 2 (through ten turns potentiometer) Setpoints **Termination** : Screwed type suitable for 2.5mm² wire

Control action : ON / OFF Weight : 800 grams approximately

INSTALLATION



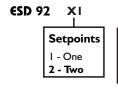




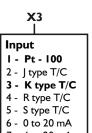
Model	Facia	Cutout	■Depth			
€SD 9223		92 x 92	105			
€SD 9224▲	144 x 72	137 x 68	120			
■ Depth including terminals						

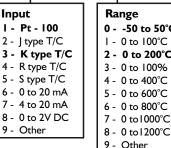
: I. Actual temp. < setpoint - Relay ON

ORDERING INFORMATION









0 - -50 to 50°C I - 0 to 100°C 2 - 0 to 200°C 3 - 0 to 100% 4 - 0 to 400°C 5 - 0 to 600°C 6 - 0 to 800°C 7 - 0 to I 000°C

X4

X5 X6 Relay output I- I C/O 5 Amp 2 - I C/O 10 Amp 3 - 2 C/O 5 Amp 4 - Other

Power supply
2 - 110 V AC 3 - 24 V AC
4 - 24 V AC
5 - Other

Input	Standard Ranges in °C			
Pt-100	-50 - 50	0 - 100	0 - 200	
J	0 - 200	0 - 400	0 - 600	
K	0 - 200	0 - 400	0 - 600	
	0 - 800	0 -1000	0 - 1200	
R, S	800 -1600			
mA / mV	0 to 100 % or process value			

▲ Model on demand

Ordering eg. ESD 9223 - 1011				
Digital Temp. Controller €SD 92				
Setpoints - Two	(2)			
Panel cutout - 92 x 92 mm	(3)			
Input - Pt - 100	(1)			
Range50°C to 50°C	(0)			
Relay output - I C/o 5 Amp	(1)			
Power Supply - 230 V AC	(1)			

ALSO SELECT

BACK END

- Pt 100
- Thermocouple
- Thermowells
- Compensating Cables

SAME RANGE

- Single Setpoint Controllers
- Multi Setpoint Controllers
- **Dual Channel Controllers**
- Multi Channel Controllers
- ✓ Blind Controllers
- ✓ Supersize Controllers
- ✓ Flameproof Controllers

/ Alarm Annunciators ✓ Automation Panels

FRONT END



ELECTRONICS SYSTEMS AND DEVICES

Process Control Instrumentation

ESD HOUSE,

55, Hadapsar Indl. Estate, Pune - 411013 (INDIA).

Phone: (020) 26819611 to 15 E-mail: sales@esd-india.com Web: www.esd-india.com





ESD/TIC/4305