

# PROGRAMMABLE PROCESS INDICATOR SLEEK 6013

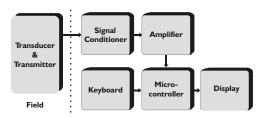
# INTRODUCTION

Process indicators play an important part in any process industry. Quick and accurate measurement of a process parameter will improve the final product quality, reliability and reduce rejection. Process indication is therefore one of the prime considerations in any process industry. The Sleek 90 series is microcontroller based programmable process indicator designed for fast and accurate measurement. The instrument is designed using highly reliable electronic components. The process parameter is displayed in digits, which gives better resolution compared to analog indicator. The ESD Sleek 90 series accepts all types of Pt - 100, Thermocouples, 0 - 20 mA as well as 4 - 20 mA as input. The instrument is immune to mechanical vibrations. Even the mounting position will not affect the measurement accuracy. The large bright RED LED seven segment display allows long distance readability. Use of highly reliable



electronic components with lowest temperature coefficient ensure long and trouble free service. The instrument is tested for its performance under various climatic conditions. Wide ranges of measurements are available depending on the sensor used.

# PRINCIPLE OF OPERATION



The Sleek 90 series is based on the principle of high input impedance amplifier feeding an ADC. The signal from the transducer is fed to a sensor compensation circuit, where automatic ambient compensation in case of thermocouple & lead resistance compensation in case of Pt-100 is achieved. Duly compensated signal is fed to a signal conditioning amplifier, output of which is given to digital display. The microprocessor then converts the signal into the range selected by the user and displays the value of the process parameter accordingly.

#### APPLICATION

The Sleek 90 series process indicators can be used in almost any industry, laboratory etc. where accurate process value measurement is needed to be carried out.

#### **FEATURES**

- ✓ Proven trouble free field performance
- ✓ Highly compact
- ✓ Dust and vermin proof enclosure with epoxy powder coating
- ✓ LED display gives better readability at long range
- √ Fast response time
- ✓ Highly accurate
- ✓ Available in different DIN std. cutouts
- ✓ Programmable range
- ✓ Decimal selection facility
- ✓ Maximum MTBF and minimum MTTR
- √ Feather touch push button
- ✓ Wide supply variation and environmental band
- ✓ User friendly programming

# **SPECIFICATIONS**

Model : Sleek 6013

Ranges : Refer chart below (other on demand)

: PT 100 / Thermocouple / 4 - 20 mA Input

: 999.99 12.5 mm RED LED display Indication

Indication accuracy : +/- 0.25 % of full scale +/- I digit Least count : Refer chart below (other on demand)

: 230 V AC, +/- 10 %, 50 Hz with earth Power supply

: Less than 90 % non condensing Relative humidity

: 0 to 55°C Ambient temperature

Accuracy deviation due to

: +/- 0.002 % /°C, ref at 25°C a) Temperature change

b) Supply variation : +/- 0.001 % / V

Sensor break indication : OPEN

Input impedance : < 10 Mohms, (only for T/C input)

Recalibration (if reqd) : By software using keypad

Programming : Using 4 keys membrane keypad.

Default password is 134

Power consumption : 5 VA

Transmitter supply : 24 V DC @ 30mA (only for 4-20mA)

: ABS plastic suitable for IP 55 having Front facia

size 96 x 96 mm

Panel cutout : 92 x 92 mm Mounting : Flush panel

**Enclosure** : Mild steel CRCA sheet with powder

Termination : Screwed type suitable for 2.5mm<sup>2</sup> wire

Weight : 700 grams approximately

Optional

A)Retransmission o/p : Isolated 4 to 20mA proportional to

process value

Resolution : 10 bit (0.016 mA step change)

Load resistance : Maximum 500 ohms

B)Serial interface : Isolated RS 485(2 wire)/ RS 232

Protocol : Modbus RTU

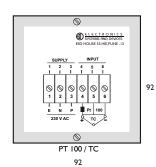
Chart

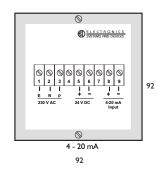
Input	Std. Ranges in °C	Least count	
Pt-100	-100 to 200 0 to 400	0.1°C	
J	0 to 600		
K	0 to I 200	I°C	
R, S	0 to 1600		
mA / mV	Programmable from -999 to 9999	Settable	

# **INSTALLATION**

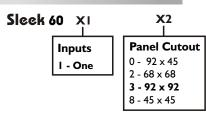


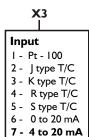
**1**05 ■ Depth including terminals






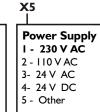
# **ORDERING INFORMATION**





8 - Pt - 1000 9 - Other





Ordering eg. Sleek 6013 - 111				
Digital Temp. Controller Sleek 60				
Input	-	One	(1)	
Panel cutout	-	92 x 92 mm	(3)	
Input	-	4 to 20 mA	(7)	
Range	-	0°C to 400°C	(1)	
Power Supply	-	230 V AC	(1)	

# SO SELECT

# BACK END

- Pt 100
- Thermocouples
- Thermowells
- Compensating Cables

# SAME RANGE

- ✓ Dual Channel Indicators
- ✓ Supersize Indicators
- ✓ Loop Powered Indicators
- ✓ Portable Indicators
- Field Mounting Indicators
- Flameproof Indicators
- ✓ Auto Manual Station

# FRONT END

- ON OFF Controllers
- PI Controllers
- **Process Scanners**
- **Automation Panels**



# SYSTEMS AND DEVICES

Process Control Instrumentation

**ESD HOUSE,** 

55, Hadapsar Indl. Estate, Pune - 411013 (INDIA).

Phone: (020) 26819611 to 15 E-mail: sales@esd-india.com

Web: www.esd-india.com





ESD/PI/4406