# HYGROCLIP2 ADVANCED





WITH PROVEN AIRCHIP TECHNOLOGY

## ONGOING TECHNICAL INNOVATION IN HUMIDITY AND TEMPERATURE MEASUREMENT

- State-of-the-art HYGROMER® HT-1 sensor measures relative humidity and temperature, calculates dew point
- Outstanding accuracy and repeatability
- Excellent long-term stability <1 %RH / year
- Highest-possible measurement accuracy
- Advanced probe housing and construction
- Available with interchangeable sensor







### **HYGROCLIP2 ADVANCED**

# TAKE A CLOSE LOOK: THE MAIN ADVANTAGES AT A GLANCE

The HygroClip2 ADVANCED is a further development of the tried-and-tested HC2 probe series. It builds on the properties of HC2 such as calibration, adjustment and interchangeability and extends them with a new housing and the latest sensor development: the HYGROMER® HT-1.

The HygroClip2 ADVANCED offers you maximum repeatability and an accuracy of ±0.8 %RH and ±0.1 K.

#### New Sensor HYGROMER® HT-1

 The new sensor measures up to 200 °C over a period of 100 hours (HC2A industrial probe only)
 It can be used at a dew point of up to 93 °C dew point



### AirChip3000

- Calculates the dew point / frost point
- Active information and alarm generation
- The AirChip3000 consists of an ASIC (Application Specific Integrated Circuit), a microcontroller and a read-only memory (EEPROM)

#### **Flexibility and Compatibility**

- The analog, user scalable<sup>1</sup> signals (2x 0...1 V) and digital UART<sup>2</sup> outputs available from HygroClip2 probes are rapidly interfaced with Rotronic HygroClip2 devices as well as in OEM and customer solutions.
- The probes can be interchanged without adjustment.

<sup>&</sup>lt;sup>1</sup> HW4 software and Rotronic service cable AC3001 required

<sup>&</sup>lt;sup>2</sup> Universal Asynchronous Receiver Transmitter

### **HYGROCLIP2 ADVANCED**

### COMPATIBLE WITH THE COMPLETE HC2 FAMILY

The HC2A probe series is fully compatible with the complete HygroClip2 product family: handheld instruments, data loggers and transmitters. HygroClip2 probes can be interchanged within seconds when necessary without you having to recalibrate your system. Let us advise you on suitable Rotronic HygroClip2 products so that you can achieve high accuracy with your humidity and temperature measurements.



### **PROBE VARIANTS**

### The HC2A comes in various variants

- Black: standard probe
- White: meteorology probes
- Chromium steel: industrial probes
- Further options: with interchangeable HT-1 sensor or HH-1 sensor for H<sub>2</sub>O<sub>2</sub> applications

Product		Description
HC2A-S		Sensor: HYGROMER® HT-1
		Material: Polycarbonate
HC2A-S3		Response time: 15 s with filter
		Filter: Polyethylene, 40 μm
HC2A-S-I		Sensor: HYGROMER® HT-1 (interchangeable)
		Material: Polycarbonate
HC2A-S3-I		Response time: 15 s with filter
		Filter: Polyethylene, 40 μm
HC2A-SM		Sensor: HYGROMER® HT-1
		Material: Chromium steel 1.4301
		Response time: 12 s without filter
		Filter: wire-mesh, 10 μm
HC2A-S-HH		Sensor: HYGROMER® HH-1
		Response time: 15 s with filter (HC2A-S-HH)
HC2A-SM-HH		12 s without filter (HC2A-SM-HH)
		Filter: none

### TECHNICAL INFORMATION

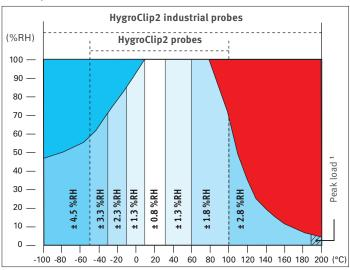
#### Adjustment

There are two adjustment profiles available for the HygroClip2 probe series measurement accuracy of the application. The data is stored on the AirChip3000 and can be used, for example, for audits.

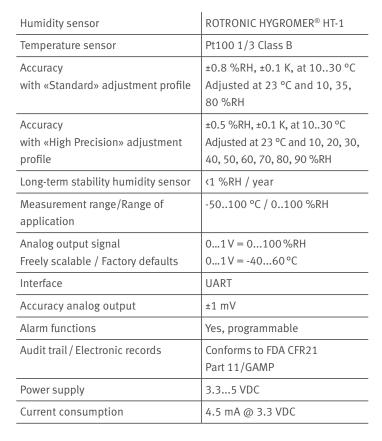
#### **Output Signal**

The analog output signal is freely scalable using HW4 software and Rotronic AC3001 cable. This means you can assign limits to the signal when necessary. It also allows you to configure the dew point temperature as an analog output, thereby turning your HygroClip2 probe into a dew point sensor.

### **Accuracy Overview**



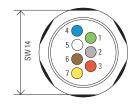
 $<sup>^{\</sup>rm 1}$  The peak load at 200 °C is for a period of 100 hours; 190 °C constant load. See the sensor data sheet for detailed information on the chemical pollution loads for the sensor.



Visit the Rotronic website www.rotronic.com for the latest HC2A high temperature industrial probe range.







- 1 🔵 V+
- 2 GND (digital and supply)
- 3 RXD (UART)
- 4 O TXD (UART)
- 5 Analog signal humidity  $(0...100 \, \%RH = 0...1 \, V)$
- 6 Analog signal °C (-40...60 °C = 0...1 V)
- 7 AGND (analog ground)

